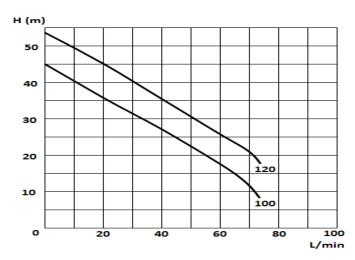
# **Technical Data - CTJ Housemate**



Self-Priming Jet Pumps

## CTJ100 & 120 (Single Impeller)





### **Description:**

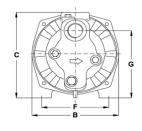
**CTJ100 & 120**: This model features excellent hydraulic performance with considerably high suction and output pressure capacity, plus very low noise while running. Particularly suited for use in large domestic and agricultural irrigation jobs. It is recommended that these pumps are used to carry only chemically pure liquids (water) free of foreign matters, with a temperature not higher than 40°C.

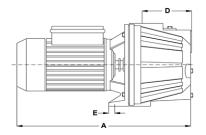
### **Specifications:**

Ī	Model	Power					Speed	Suction	Operating	Tackage Difficultions (fillin) a Weight (Close				
ı		HP	kW	V	μf	Α	rpm	Max. (m)	pressure Max. (Kpa)	L	W	Н	Kg	
ſ	CTJ-100	1	8.0	240	20	4.8	2850	8	450	450	235	200	15	
	CTJ-120	1.2	0.9	240	20	5.2	2850	8	520	450	235	200	16	

#### **Construction:**

	Pump Body	Cast Iron				
Dumn	Impeller	Noryl				
Pump	Mech. Seal	Ceramic / Graphite				
	Pump Shaft	AISI 304				
	Motor Housing	Aluminium				
	Motor Shaft	AISI304				
Motor	Insulation	Class F				
	Protection	IP44				
	Cooling	External (TEFC)				





Model	Dimensions (mm)									
Model	а	b	С	d	е	f	g		Inlet	Outlet
CTJ-100	430	185	195	141	18	140	153		1"	1"
CTJ-120	430	185	195	141	18	140	153		1"	1"